SLM Series

DuraBrite

TECHNICAL DATA DATA SHEET 5426, REV. E HIGH OUTPUT, HIGH EFFICIENCY LED LUMINAIRE





FEATURES

Cool White Color (5,400K nom) High Output (up to 50,000 lm) High Efficiency (125 lm/W) High Lumens-to-Weight Ratio (up to 2250 lm/lb.) Designed For Outdoor Use DC Input Models: 12VDC / 24VDC / 48VDC AC Input Models: 90VAC – 305VAC Low Power Consumption Daylight Shutdown (Ambient Light Sensor) option Mounting Bracket option

ABSOLUTE MAXIMUM RATINGS

RATING	MIN.	MAX.	UNITS
INPUT VOLTAGE (DC MODELS)	10	55	VDC
INPUT VOLTAGE (AC MODELS)	90	305	VAC
INPUT FREQUENCY (AC MODELS)	47	63	Hz
OPERATING TEMPRATURE	-40	55	°C





TECHNICAL DATA DATA SHEET 5426, REV. E

ELECTRICAL CHARACTERISTICS (ALL RATINGS ARE AT 25 C UNLESS OTHERWISE SPECIFIED) DC MODELS

CHARACTERISTIC	MIN.	TYP.	MAX.	UNITS
POWER CONSUMPTION (24VDC / 48VDC)		270		W
POWER CONSUMPTION (12VDC)		180		W
LUMINOUS FLUX (CALCULATED, 24VDC / 48VDC)		35,000		Im
LUMINOUS FLUX (CALCULATED, 12VDC)		24,000		Im
INPUT CURRENT DRAW – 48VDC		5.6		А
INPUT CURRENT DRAW – 24VDC		11.2		А
INPUT CURRENT DRAW – 12VDC		15		А

AC MODELS

CHARACTERISTIC	MIN.	TYP.	MAX.	UNITS
POWER CONSUMPTION (35,000 lm)		300		W
POWER CONSUMPTION (50,000 lm)		400		w
LUMINOUS FLUX (CALCULATED, 35,000 lm)		35,000		Im
LUMINOUS FLUX (CALCULATED, 50,000 lm)		50,000		Im
INPUT CURRENT DRAW – 120V AC (35,000 lm)		2.5		Α
INPUT CURRENT DRAW – 240V AC (35,000 lm)		1.3		Α
INPUT CURRENT DRAW – 120V AC (50,000 lm)		3.3		Α
INPUT CURRENT DRAW – 240V AC (50,000 lm)		1.7		Α
DC OUTPUT TO LUMINAIRE (35,000 lm)		24		VDC
DC OUTPUT TO LUMINAIRE (50,000 lm)		200		VDC

LED COLOR

CHARACTERISTIC	MIN.	ТҮР.	MAX.	UNITS
COLOR			5700	K

Notes: 1. Other colors available – consult factory.



TECHNICAL DATA DATA SHEET 5426, REV. E

PART ORDERING INFORMATION: SLM LO CC B TI SX SLM (SENSITRON LUMINAIRE MODEL) LO Lumens Output in lumens x 1000 24 = 24,000 (180W, 12VDC) 35 = 35,000 (300W for AC, 270W for 24VDC / 48VDC) 50 = 50,000 (400W, AC) CC Color in 100K (standard offering is 57 - Cool White) 57 = 5.700K max **Others colors available – consult factory B** Beam Angle 0 = 20[°] 1 = 42 2 = 50[°] **3 = 69**[°] $4 = 76^{\circ}$ **TI TYPE OF INPUT (AC or DC)** D1 - 24V DCD2 - 48V DCD3 - 12V DCA1 – 320W AC power supply is included A3 – 400W AC power supply is included **SX SPECIAL ORDERS SO – No Ambient Light Sensor S1 – Ambient Light Sensor** SW – White Fixture

EXAMPLES:

SLM35572D1S0 => 35K Im (270W DC input), 5700K, 50 , 24VDC, no ambient light sensor SLM35571A1SW => 35K Im (320W AC input), 5700K, 42 , 320W power supply, White Fixture SLM24573D3S0 => 24K Im (180W DC input), 5700K, 69 , 12V DC, no ambient light sensor SLM50570A3S1 => 50K Im (400W AC input), 5700K, 20 , Custom Power Supply box, with ambient light sensor

Mounting Bracket (option):

Please refer to our BLM series brackets for compatible mounting options.



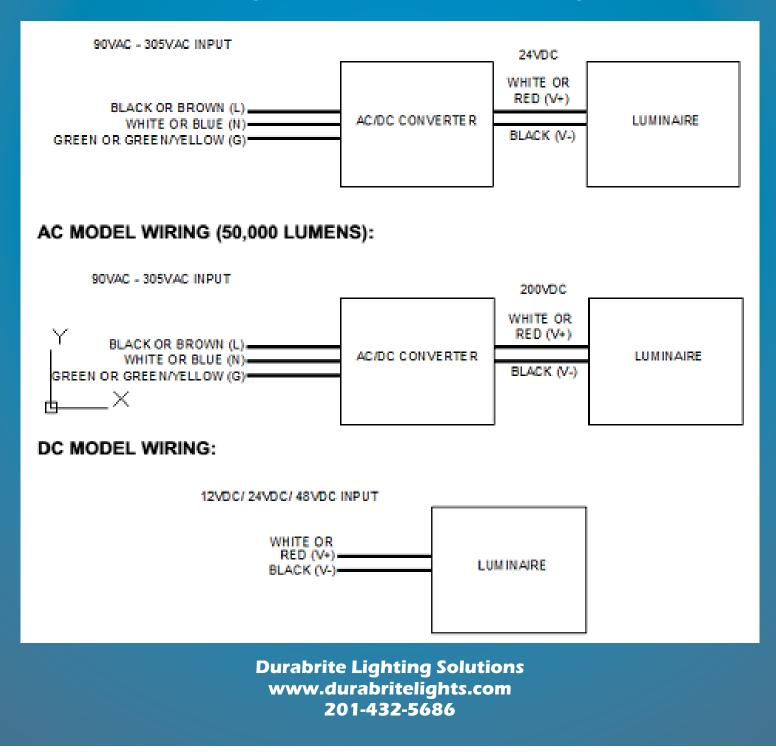
SLM Series





TECHNICAL DATA DATA SHEET 5426, REV. E

AC MODEL WIRING (24,000 OR 35,000 LUMENS):



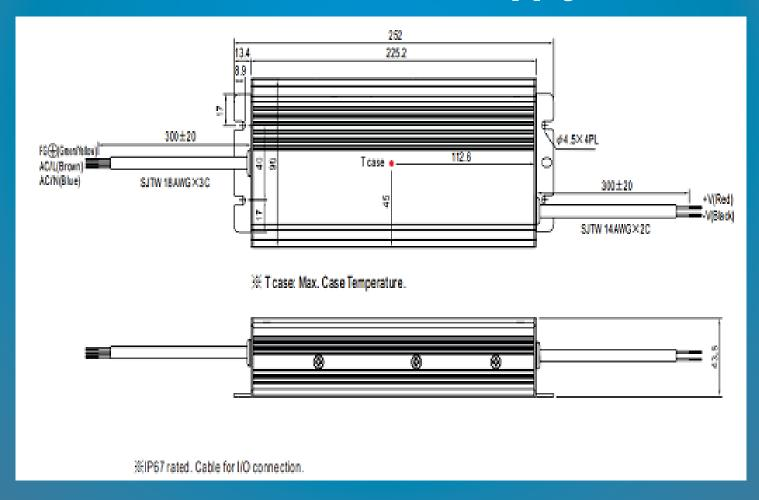




TECHNICAL DATA DATA SHEET 5426, REV. E

AC POWER SUPPLIES MECHANICAL DIMENSIONS:

HLG-320H-24 24VDC Power Supply



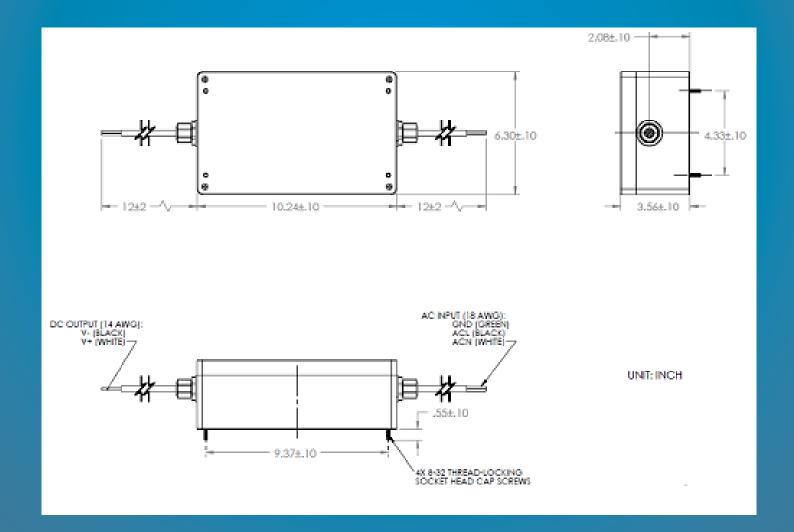
Durabrite Lighting Solutions www.durabritelights.com 201-432-5686





TECHNICAL DATA DATA SHEET 5426, REV. E

200VDC Power Supply



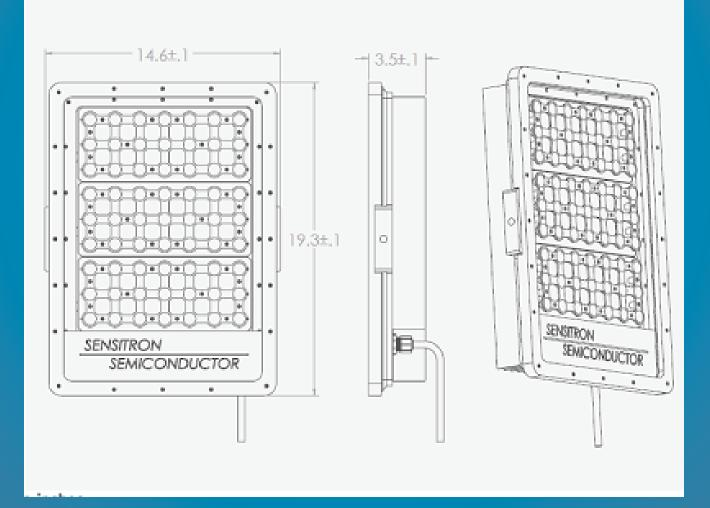
Durabrite Lighting Solutions www.durabritelights.com 201-432-5686





TECHNICAL DATA DATA SHEET 5426, REV. E

LUMINAIRE MECHANICAL DIMENSIONS & WEIGHT:



Units in inches Weight: 22 pounds (without mounting bracket)

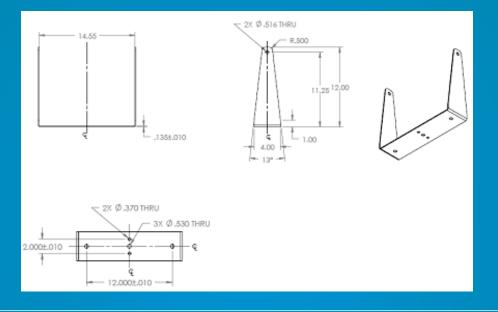
> Durabrite Lighting Solutions www.durabritelights.com 201-432-5686





TECHNICAL DATA DATA SHEET 5426, REV. E

STANDARD MOUNTING BRACKET: BLM001



DISCLAIMER:

1- The information given herein, including the specifications and dimensions, is subject to change without prior notice to improve product characteristics. Before ordering, purchasers are advised to contact the Sensitron Semiconductor sales department for the latest version of the datasheet(s).

2- In cases where extremely high reliability is required (such as use in nuclear power control, aerospace and aviation, traffic equipment, medical equipment, and safety equipment), safety should be ensured by using semiconductor devices that feature assured safety or by means of users' fail-safe precautions or other arrangement.

3- In no event shall Sensitron Semiconductor be liable for any damages that may result from an accident or any other cause during operation of the user's units according to the datasheet(s). Sensitron Semiconductor assumes no responsibility for any intellectual property claims or any other problems that may result from applications of information, products or circuits described in the datasheets.

4- In no event shall Sensitron Semiconductor be liable for any failure in a semiconductor device or any secondary damage resulting from use at a value exceeding the absolute maximum rating.

5- No license is granted by the datasheet(s) under any patents or other rights of any third party or Sensitron Semiconductor.

6- The datasheet(s) may not be reproduced or duplicated, in any form, in whole or part, without the expressed written permission of Sensitron Semiconductor.

7- The products (technologies) described in the datasheet(s) are not to be provided to any party whose purpose in their application will hinder maintenance of international peace and safety nor are they to be applied to that purpose by their direct purchasers or any third party. When exporting these products (technologies), the necessary procedures are to be taken in accordance with related laws and regulations.